# Atholl SCDC - 16 April 24 - Trish's Programme

	IQUID ASSETS     J32 · 3/4L       hn Drewry: New Dances by John Drewry 2003 · Crib: MiniCribs · Diagram: Keith I	Rose's Diagrams
1-8 9-16 17-24 25-32	<ul> <li>opposite sides 1s ending at top on opposite sides facing in &amp; 2s face out</li> <li>1s turn 2s 1.1/2 times with nearer hands, 1s turn 3s 1.1/2 times with other hand</li> <li>1s cross up to dance reels of 3 on own side At end 3s face out</li> </ul>	$\begin{tabular}{ c c c c c c c c c c c c c c c c c c c$
	WISS LASSIE     R32 · 3/4L       si Betsche: RSCDS XXXIX 1 · Crib: MiniCribs · Diagram: Keith Rose's Diagrams	
1-8 9-16 17-24 25-32	RH 1.1/4 times to form a line up & down middle of set (Men facing down Ladies up) 2s+1s dance reel of 4 up & down middle of set ending with 2M facing Ladies side & 1L facing Men's side 2s+1s chase round clockwise 1/2 way, 1s+3s+2s Adv+Ret	SWISS LASSIE8x32 R212132122' $T_{R1\frac{1}{4}}$ $2 + 2 + 1 + 1 + 1 + 1 + 1 + 1 + 1 + 1 + $
	UNFERMLINE TO SARASOTA S32 · 3/3L argo Priestley: Dunfermline Branch 90th Anniversary Book · Crib: MiniCribs · Diag	gram: Keith Rose's Diagrams
1-4	1s+3s change places RH on sides while 2s petronella turn to 2L between 3s facing down, 2M between 1s facing up All set	DUNFERMLINE TO SARASOTA   3x32 S

	turn to ze between 53 racing down, zwi between 13
	facing up. All set
5-8	3s+1s cross RH <b>while</b> 2s petronella turn to 2nd place opp sides. All set on sides. (3)(2)(1)
9-16	1s followed by 2s+3s lead down. Bar 12 Ladies dances under partner's arm to change sides. All lead up to end 3 2 1
17-24	All dance Grand Chain (3s cross at top to start)
25-32	2s+1s (bottom 2 couples) dance Espagnole. 3 1 2

#### 4 THE ELPHINSTONE JIG J32 · 3/4L

John Drewry: Deeside Book Part 2 · Crib: MiniCribs · Diagram: Keith Rose's Diagrar

1-8	1L+3M change places RH & dance round 2s to end on partner's right, 1s & 3s dance clockwise to end 1s facing up (3rd pl) 3s facing down <b>while</b> 2s advance & about turn back to places
9-16	3s+2s+1s circle 6H round & back
17-24	3s+1s set, dance RH across & 3s cast to original places <b>while</b> 1s dance up to top
25-32	1s+2s dance 3/4 double Fig of 8 (1s cast to start) & 1s cross RH

	R		2 × >1	142	• • • • •
W under am	nsi	32-1			
Margo Priestley, 2017, R	SCDS Dunfermline 9	0th Anniversary		30	/3C longwise set.
ns					
THE ELPH	INSTONE	JIG			8x32 J
<1 ≥ 2 3	3 2¥3		2		2
~.	3 2 3	/ 2 (3)	₩₽)	3 ·	
X <sub>R</sub>			/≮ St?	L 3- (	<u>6</u>
123	1 2 1	(1 <u>1</u> 12		-	<b>2</b>
•	31 /	<u> </u>	~ ~		1x
3- <sup>2</sup> -1	á	2 -1	<1><2>	Double	
	RA <sup>3</sup>	←Ţ		Figure of Eight	X <sub>R</sub>
	्	2	Q Q	6 bars	
<b>-</b>					

John Drewry, 1981, Quincentenary SCDs

3C/4C longwise set.

DUNFERMLINE TO SARASOTA			
1-2-3 X <sub>R</sub> 3	B11	<b>Х<sub>R</sub> Ҙ                                   </b>	3x 2x 1x
T₀	₽ S - ⊉	2- <b>T</b> <sub>◊</sub> -2	S
1) <sup>(2)</sup> -3 <b>X</b> <sub>R</sub> <sup>(3)</sup>		<b>3 1</b>	
3x 2x 1x 3 2 1	3 2 -1	Espagnole	1 2
$\rightarrow$ $(4)$ $(4)$	CHAIN		T <sub>R</sub> T <sub>L</sub>
W under arms	3 2 - 1		
rgo Priestley, 2017, RSCDS Dunfermline 90th Anniversary 3C/3C longwise set.			

### 5 THE SPRING FLING REEL R40 · 3/4L

Samantha Burton: RSCDS 50 1 · Crib: MiniCribs · Diagram: Keith Rose's Diagrams

- 1s turn RH, cast (2s step up bars 3-4), cross RH, cast 1-8 to Right to 1L between 2s facing down, 1M between 3s facing up 9-16 1L+2s & 1M+3s Adv+Ret, circle 6H 1/2 round to Left
- 17-24 1M+3s & 1L+2s Adv+Ret, 1s turn RH 1.1/4 times to face 1st corners
- 25-32 1s dance 1/2 diag reel of 4 with 1st corners, pass RSh, 1/2 diag reel of 4 with 2nd corners. 1s end in middle 1M below 1L facing own sides
- 33-40 1L+2s & 1M+3s dance LH across. 1s end 2nd place opposite sides. 2s+3s turn LH while 1s turn RH 1.1/2 times to own side. 213

#### **CAPE TOWN WEDDING** 6 S32 · 3/4L

Tom Kerr: RSCDS XXXIX 4 · Crib: MiniCribs · Diagram: Keith Rose's Diagrams

- 1-8 1s cross down (no hands) to 2nd place (2s step up), dance out & 1/2 turn 3s with nearer hand; 1s 1/2 turn RH & lead up to top ending in prom hold (2s+3s step down 7-8)
- 9-16 1s in prom hold dance reel of 3 with 2s (RSh to 2L to start) 1s end in middle at top facing down (Lady on Man's Left), 2s on sides & 3s step in & face up 1s+2s+3s set, all Petronella turn one place (1s+3s 17-24
- Petronella-in-Tandem); all set advancing (1 bar), join hands in circle & set (1 bar), pull back RSh & cast clockwise back to places 25-32 1s+2s dance the Knot. 213

### 7 IAN POWRIE'S FAREWELL TO AUCHTERARDER

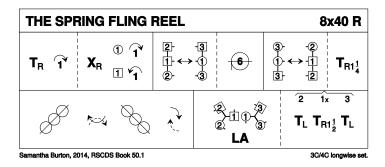
Bill Hamilton: Thirty Popular Dances, Volume Two · Crib: MiniCribs · Diagram: Keith Rose's Diagrams

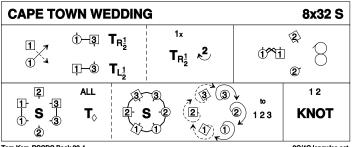
All circle 8H round to the left & back (popular variation 1-8 - 8 hands all the way round to left) Ladies dance in front of ptnr & behind next Man, into 9-24 RH across, in front of Man opp own ptnr & behind next Man, into RH across & back to place 25-32 All Promenade clockwise 1s & 3s dance cl'wise behind next couple & Men 33-40 dance past cpl as Ladies dance in between cpl & both turn R to face cpl, all set & turn RH 41-48 All dance parallel reels of 4 49-56 1s & 3s dance a full Fig of 8 round the standing 2s/4s 1s & 3s dance LH across, 1s & 3s dance back to 57-64 places (Men round & Ladies through the standing 2s & 4s) 65-96 2s & 4s repeat 33-64 97-104 All Promenade anticlockwise Men dance in front of ptnr & behind next Lady, into LH 105-120 across, dance in front of Lady opp own partner & behind next L into LH across & back to pl 121-128 All circle 8H round to the right & back (popular variation - 8 hands all the way round to right)

### 8 THE LOCHALSH REEL R40 · 3/4L

Pat Burnett: RSCDS LIII 1 · Crib: MiniCribs · Diagram: Keith Rose's Diagrams

- 1-8 1s turn RH, cast 1 place, cross LH, cast 1 place to meet partner in prom hold facing 3M (Lady on Man's left) 9-16 1s dance LSh reel of 3 across with 3s 17-24 1s separate to dance reels of 3 on opposite sides 25-32 1s dance NHJ up to top, turn 2s with other hand. cross down between 3s & cast up to 2nd place own sides 33-40 1s dance RH across (Lady with 2s & Man with 3s),
- pass RSh to dance LH across with other couple

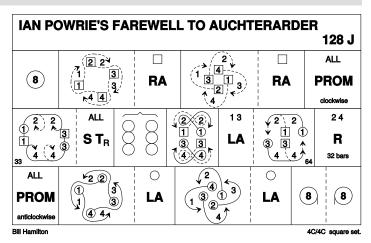


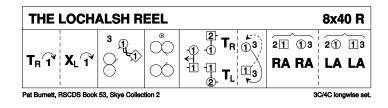




J128 · 4S

3C/4C longwise set.





## 9 ROARING JELLY J32 · 3/4L

Hugh Foss: Scottish Dance Archives - The Donald Collection (Online List) · Crib: MiniCribs · Diagram: Keith Rose's Diagrams

1-8	1s cross RH, cast 1 place, cross RH & cast (Man up & Lady down) into centre, 1M between 2s, 1L between 3s
9-16	1s+2s+3s circle 6H round & back (1s end in centre)
17-24	1s change places RH & dance out of ends to their right, into Figs of 8 (Lady round 2s as 1M dances round 3s)
25-22	1c dance reals of 2 on apposite sides giving PSh to

**25-32** 1s dance reels of 3 on opposite sides giving RSh to 2nd corners & cross RH to places

# **10 FINDLATER CASTLE** R32 · 3/4L

Bill Forbes: Jubilee Book 1929-2004 [Banffshire] · Crib: MiniCribs · Diagram: Keith Rose's Diagrams

1-8	1s cross down RH to 2nd place & Bal-in-Line with 1st+2nd corners, turn 1st corner RH, partner LH to 2nd place own sides facing out
9-16	1s dance reels of 3 on own sides (Man down, Lady up - 1M+3M & 1L+2L pass LSh to start). End 1L at bottom facing up, 1M at top facing down, to cross LH ready for
17-24	1s dance RH across (1L with 2s, 1M with 3s) into 2nd place own sides & 2s+1s+3s chase clockwise 1/2 way

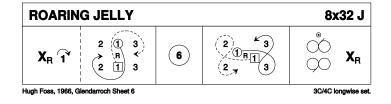
25-32 All Set+Link for 3 twice

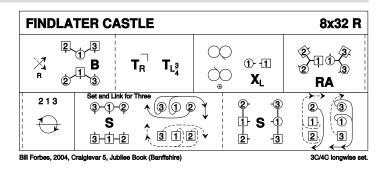
11

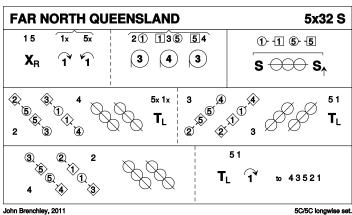
### FAR NORTH QUEENSLAND\$32 · 5/5L

John Brenchley: The Other Kangaroo Paw  $\cdot$  Crib: MiniCribs  $\cdot$  Diagram: Keith Rose's Diagrams

- 1-4 1s+ 5s cross RH & cast down/up 1 place (2s+4s step up/down)
  5-8 1M+2s also 1L+3s+5M also 5L+4s dance circles
- round to Left. 1s+5s end in middle facing partners (Men facing down, Ladies facing up)
  9-16 1s+5s set, dance 1/2 reel of 4; set advancing to partners & pass LSh to face 2nd corner positions
- 17-24 1s+5s dance 1/2 diag. reel of 4 with 2nd corners, turn LH to face 1st corner positions, dance 1/2 diag. reel of 4 with 1st corners, turn LH to face 4th corner positions (partner's 2nd corner position)
- 25-32 1s+5s dance 1/2 diag. reel of 4 with 4th corners, turn LH to face out on own sides, cast 1 place (3s+2s step up 31-32) 4 3 5 2 1







The Other Kandaroo Paw. www.members.westnet.com.au/trevanne/rscdswa/theotherkandaroopaw.htm

### **12 THE HAZEL TREE** $J32 \cdot 3/4L$

John Drewry: The Brodie Book · Crib: MiniCribs · Diagram: Keith Rose's Diagrams

1-8	1s+2s dance Espagnole:	THE HAZEL TREE	8x32 J
	<b>1-2</b> 1s+2s cross (Ladies lead across RH passing between Men) with Ladies changing places RH	$\begin{array}{c c} \hline Espagnole & & & & \\ \hline 1 & & & \\ \uparrow & & & \\ \uparrow & & & \\ \downarrow & \uparrow & \uparrow & \\ \uparrow & & & \\ \downarrow & \uparrow & \uparrow & \\ \hline R & \uparrow & \uparrow & \\ \hline R & \uparrow & R & \uparrow & T_{R} & T_{L} & T_{R} & T_{R & T_{R} & T_{R} & T_{R$	
	<b>3-4</b> 1s+2s cross back (Men lead across RH between Ladies) with Men changing places RH		
	5-8 2s turn RH as 1s turn LH to face 1st corners	John Drewry, Brodle Book S	3C/4C longwise set.
9-16	1s turn 1st corners RH, pass RSh, turn 3rd corner LH & pas	ss LSh to face 2nd corner	
17-24	1s turn 2nd corners RH, pass RSh, turn 4th corner LH, 1s p	ass LSh to face down in middle (opposite sides) left hands join	red
25-32	1s lead down below 3s, cross, cast up to 2nd place own sid	des, 2s+1s+3s turn RH	

#### 13 THE GLENALMOND GAMEKEEPER R40 · 3/4L

John Drewry: Bankhead Book Part 6 · Crib: MiniCribs · Diagram: Keith Rose's Diagrams

- 1s cross down to dance reflection reels of 3 on 1-8 opposite sides with 1s & 3s ending in centre facing down/up 9-16 1s+3s dance Ladies' Chain ending with 1M facing Ladies' side & 3M facing Men's side with partners behind them
- 1M also 3M (followed by ptnrs & cast to start) dance 17-24 a Fig of 8 round standing 2s passing firstly LSh in middle & then RSh to end back in middle
- 25-32 1s+2s+3s circle 6H round & back
- 33-40 1s+2s set & dance 3/4 double Fig of 8 (1s cast to start) with 1s ending in 2nd place

### MACDONALD OF KEPPOCH 14 M128 · 4S

Chris Ronald: RSCDS XLIX 11 · Crib: MiniCribs · Diagram: Keith Rose's Diagrams

1-8 1s+3s dance 6 bars R&L (Men polite turns) to finish in centre B-to-B with partner facing side couples (1L+2L, 1M+4M, 3L+4L, 3M+2M). All set 9-16 Reels of 4 across. Finish in line up/down with Ladies (in middle) facing, 1M facing down, 3M facing up Reel of 4 (1L+3L pass RSh) All pass LSh at ends, RSh 17-24 in middle. Finish in original places facing partners 25-32 All set, all turn partner RH 1.1/4 (4 bars) into promenade hold & dance 1 place anticlockwise. 2 3 4

Repeat from new positions in Strathspey then twice in Reel time back to original places

#### 15 THE RAVEN'S DANCE J32 · 3/4L

Derek Haynes: Carnforth Collection of SC Dances 5 · Crib: MiniCribs · Diagram: Keith Rose's Diagrams

- 1s+2s dance double Fig of 8 (1s cross down & 2s 1-8 dance up to start - no cast) 1s cross down to dance reflection reels of 3 on 9-16
- opposite sides & end in centre at top facing down (Lady on Man's right), 2s facing out
- 17-24 1s (Lady leading) dance an Alternating Tandem RSh reel of 3 across with 2s (RSh to 2M) & end in centre facing down, 2s in 1st place own side
- 25-32 1s dance down between 3s, cast up to 2nd place (opp sides), lead up between 2s, cross & cast to 2nd place own sides

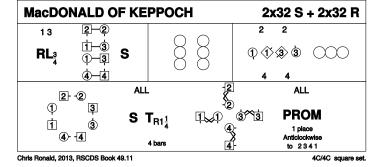
### 16 THE FINAL REEL R32 · 3/4L

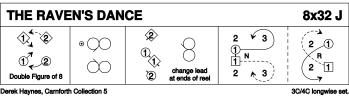
Ian Barbour · Crib: MiniCribs · Diagram: Keith Rose's Diagrams

1-8	1s cross RH, cast 1 place & turn LH 1.1/4 times to
	end 1M between 2s & 1L between 3s
9-16	2s+1s+3s Set+Link for 3 twice. 1s end facing 1st

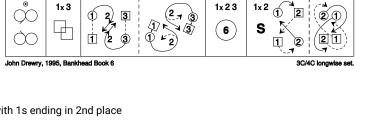
- 9-16 corners pstns
- 17-24 1s dance 1/2 reel of 4 with 1st corners (pstn) & 1/2 reel with 2nd corners (pstn), 1s cross to 2nd place own sides
- 25-32 2s+1s+3s circle 6H round & back

THE FINAL REEL 8x32 R					
X <sub>R</sub> 1	<b>T</b> L1 <sup>1</sup> / <sub>4</sub>	2- 1- 2- 4- 2- LINK -3	(2)-(1)-(3) S & LINK (2)-(1)-(3)	S &	213 6
Ian Barbour 3C/4C longwise s					





Derek Haynes, Camforth Collection 5



8x40 R

THE GLENALMOND GAMEKEEPER